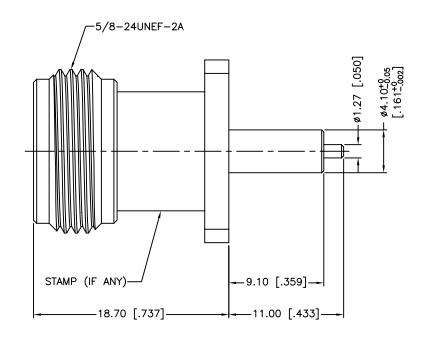
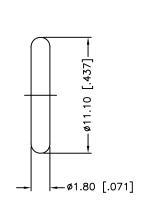
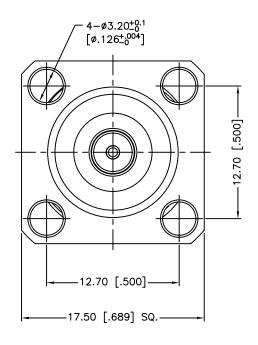
	0
--	---

REV.	DATE	ECR NO.	DESCRIPTION
Α	06/05/03	xxxxxx	UPDATE DRAWING FORMAT
В	11/23/11	2259	ADD THE TOLERANCE OF Ø4.1







- 1. IMPEDANCE: 50 OHM
 2. FREQUENCY RANGE: DC 11 GHz
 3. DIELECTRIC WITHSTANDING VOLTAGE: 2500 VRMS

5	GASKET	SILICONE	RED	1
4	LOCK RING	BRASS	NEXCOTE	1
3	CONTACT PIN	PHOSPHOR BRONZE	GOLD	1
2	INSULATOR	PTFE	NATURAL	1
1	BODY	BRASS	NEXCOTE	1
	DESCRIPTION	MATERIAI	FINISH	OTY

UNLESS OTHERWISE SPECIFIED DIMENSIONS ARE IN MILLIMETERS. DIMENSIONS IN [] ARE IN INCHES AND FOR CUSTOMER REFERANCE ONLY.	APPROVALS	DATE	
UNLESS OTHERWISE SPECIFIED TOLERANCES FOR MILLIMETERS ARE:	DRAWN C.WANG	11/23/1	
$0.5 - 8mm \pm 0.20mm$ $8 - 30mm \pm 0.40mm$	CHECKED		
30 - 120mm ± 0.50mm	ISSUED		
TOLERANCES FOR INCHES ARE: $.020315 = \pm 0.007$	SHEET 1 OF 1		
$.315 - 1.180 = \pm 0.015$ " $1.180 - 4.724 = \pm 0.020$ "			

DO NOT SCALE DRAWING

	APPROVALS	DATE	Amphenol Connex				
DRAWN	C.WANG	11/23/11					
CHECK	ED		PART DESC	RIPTION			
ISSUED)		N PANEL RECEPTACLE JACK EXTENDED TEFLON (.359"/ .433")				
SHEET	1 OF 1						
			PART NO. 172117				
C:/CONNEX/172117.DWG		DWG. NO.	172117.DWG	REV. NC	SIZE A	SCALE NA	

Mouser Electronics

Authorized Distributor

Click to View Pricing, Inventory, Delivery & Lifecycle Information:

 $\frac{\text{Amphenol}}{\frac{172117}{}}$